CS 2 CART

PNEUMATIC UNDERPINNER



Contract Framer



Regulating **Pressure**

Large Stroke

Aluminum structure Fast & Easy to use

Type of wedges

The CS 2 CART works only with Cassese cartridge wedges.


Cassese cartridge wedges

Designed for

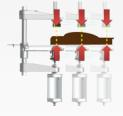
Framer Framer







The Smart Wedge Drive System™:



Auto-Alignment: No need to adjust top clamp placement



Self-Adjusting Pressure:

No need to adjust air pressure between Hardwood and Softwood

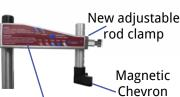


Wide mouldings: 14cm / 51/2" stroke



Aluminium structure & parts for maximum durability and minimum wear and tear







Cartridge wedges = Quick loading and change of wedge size

Cassese cartridge wedges are...

clamp



Solid crossbar

Even stronger (thanks to Power Strip™)





Color coded = easy size identification easy stacking



Glue free = no jammings



Economical

used

Eco-friendly (recyclable plastic)



Cassese pre-lubricated cartridge wedges provide constant lubrication of wedge distribution block. Unique to Cassese

Included accessories



Dimensions Length

Width

Height

Weight

Air supply





610 mm

360 mm 1200 mm

6 bars (1,5NI/cycle)

24 kg







